# OPENHOUSE MEETHE TEACHER

EVERYTHING YOU NEED TO ORGANIZE AND IMPRESS... BUNDLE



# EVERYTHING YOU NEED TO ORGANIZE AND IMPRESS...

DITABLE ON GOOGLE SLIDES!

## WELCOME TO Mrs. Doxey's classroom

Please <u>grab a pen</u> and write your students' name and other information on the (Sign-In) list below.

If Mrs. Doxey is busy, please start with the task at STATION 1 and she'll introduce herself just as soon as she can.

#### Open House Checklist

## Welcome: Open House Sign-In 2018-2019

Parent / Guardian Name	Student Name	Parent/ Guardian Email

#### Start Here

Please find your seat. Your name is on the center of the desk. On the desk you will find a manilla folder and a classroom information sheet. The folder will stay with me, but the information sheet is yours to keep!

Inside the folder is all of the information and paperwork you'll need to review and sign. Notice the Open House Checklist, please complete as you go. You are welcome to complete the papers here and turn them into me tonight, or take them home and return them by FRIDAY.

Continue to #2



# OPENHOUSE MEENTHE TEACHER

EVERYTHING YOU NEED TO ORGANIZE AND IMPRESS... BUNDLE

## EDITABLE ON GOOGLE SLIDES!

<u>Parent/Guardian:</u> While your student completes the classroom scavenger hunt, fill out a student survey. This quick survey will allow you to tell me everything I need to know about your student. This can quickly be completed digitally through a google form, or on a paper version, both can be completed at home by Friday if needed.

<u>Student:</u> While your parent/guardian fills out the survey. I want you to take the time to complete our classroom scavenger hunt! Take a list and a pencil and check off each task as you go! Consider this your first assignment, you can turn this into me at the last station.

Continue to Station # 6

Station

STUDENTS COMPLETE CLASSROOM SCAVENGER HUNT, WHILE PARENTS FILL OUT SURVEY

#### ARTNERS IN LEARNINNG

SETTING TO KNOW YOUR STUDENT

Allergies?  What motivates your child?  How does your child typically approach learning?  My student finds it challenging to: (Circle all that apply)  Pay attention Follow directions Behave appropriately Speak in front of othe Other: (Please	Other siblings at this	school?		
What motivates your child?	Name	Grade	Homeroor	n Teacher
What motivates your child?				
What motivates your child?				
How does your child typically approach learning?  My student finds it challenging to: (Circle all that apply)  Pay attention Follow directions Behave appropriately Speak in front of other	Allergies?			
My student finds it challenging to: (Circle all that apply)  Pay attention Follow directions Behave appropriately Speak in front of other	What motivates your c	hild?		
My student finds it challenging to: (Circle all that apply)  Pay attention Follow directions Behave appropriately Speak in front of other				
My student finds it challenging to: (Circle all that apply)  Pay attention Follow directions Behave appropriately Speak in front of other	How does your child ty	pically approach	learning?	
Pay attention Follow directions Behave appropriately Speak in front of other		. , , , ,		
	My student finds it ch	allenging to: (Cir	cle all that app	ply)
Other: [Please	Pay attention Follow di			
Specify				

### DENERS IN LEADNING

My student learns best through: (Circle all that apply)

Croups Please share child, meet ti Specify) Go to <a href="https://www.onlemonlane.com">www.onlemonlane.com</a> and sign up for the exclusive resource library for access to the digital, google form, parent survey!

Mrs. Doxey's

ne next school year. Check off

Find a book that interests you and put it in your desk!

Information sheet that was or your desk. Do you have any questions or anything in common with Mrs. Daxey?

Notice the number on your nameplate at your desk. The cubby you will put your things in will be labeled with the

Locate our Job Station. Read through the job descriptions. Take note of your 3 favorites.

each task as you go!

# OPENIOUSE MERYTHING YAII NEED TA ARGANIZE AND IMPRESS RIINDIE

EDITABLE ON GOOGLE SLIDES!

#### Volunteer Sign Up

Service helps our classroom function, we would love for your to share your time, talents, or even donations. If you would be willing to help in the classroom please sign up on the sheet below. If donating time is tough, supplies and wishlist items are always greatly appreciated. If this seems more up your alley please take a donation card and send the item with your student at a time that works for you!


Continue to Station # 7





# Mishis

## TRI-FOLD







# OPENHOUSE EVERYTHING YOU NEED TO ORGANIZE AND IMPRESS... BUNDLE

## EDITABLE ON GOOGLE SLIDES!

Please get a sharpie marker from the caddy above the bookshelf and write your name on your student planner. Every belonging should get your name. Notice the number on your nameplate we will refer to this number a lot throughout the year.

Grab the pencil pouch and double check that you have

- 2 pencils (at least 1 sharpened)
- 3 pencil top erasers
- 1 whiteboard marker
   1 whiteboard pompom eraser
- 1 red pen
- 1 pack of colored pencils
- 1 Whiteboard

Time to move into your desk! Books and notebooks on the left and whiteboard and pencil pouch on the right with largest items on the bottom. Return the sharpie to the reading table.

Continue to #3

Station 2

We will use technology quite a bit in our classroom. Inside your folder you will find activation codes and information to create an account for the following:

- Class Dojo
- Remind

If you are short on time, simply take the account information home and complete it at a time more suitable to you. These tasks need to be completed by Friday.

Continue to Station #4

Station



If you haven't already, please review the permission slips found in the folder. These slips need to be filled out correctly, signed, dated, and left with me. (You will turn the folder into me at the last station) You will be signing for the following permission slips:

- Field Trips
- Computer Usage
- Photography Release
- Social Media Usage

\*Make sure to check these items off of the checklist inside the folder

If you don't have time, take these slips home and return them by Fridav.

Continue to Station # 5

Station **3** 

CREATE AS MANY SLIDES AS YOU NEFD!

# OPENIOUSE MEDITINOS MAIN PRESENDANDES CONTRACTOR DE MONTE

EVERYTHING YOU NEED TO ORGANIZE AND IMPRESS... BUNDLE

EDITABLE ON GOOGLE SLIDES!

### **FINISH LINE**

WOOHOO! Introduce yourself to Mrs. Doxey, turn in folder and appropriate forms.

If you have questions or concerns, please sign up for a conference. Where attention and time can be completely focused.

Remember you are free to roam the building to meet specials teachers, the librarian and more! Most importantly, don't forget to say hello, give me a hug, and grab your treat!



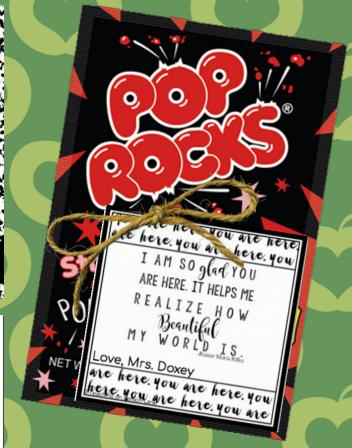


### Conference Sign Up

Let's continue this conversation!

Fill out the form below. I will contact you and make the arrangements to meet.					-Mrs. Doxey				
Parent Full Name	Student First Name			Circle Days most convenient to volunteer					
			AM	PM	М	т	w	Th	F
			AM	PM	М	т	w	Th	F
			AM	PM	М	т	w	Th	F
			AM	PM	М	т	w	Th	F
			AM	PM	М	т	w	Th	F
			AM	PM	М	т	w	Th	F
			AM	PM	М	т	w	Th	F
			AM	PM	М	т	w	Th	F
			AM	PM	М	Т	w	Th	F
			AM	PM	М	Т	w	Th	F
			AM	PM	М	т	W	4	E
officecting on Lancon Lanco	1								

**FUN EXTRAS & TREAT TAGS** 





[U]][[ 11:30 - 12:00 pm [-MA]][ TeachingOnLemonLane@gmail.com PHANT NIMNTR: 1 - (234) - 567 - 8910

Please don't hesitate to contact me with any questions or concerns!

Yew ale bete yew ale bete, you bete You are here yew are feet or reason. Yew are here is to be you. See yew are with the yew of the yew are well are yew are well are


The age reserved age seems age seems


YOU ALE NOTE. YOU ALE NOT AND ADDRESS OF THE NOTE OF T

# OPENHOUSE MEENTHE TEACHER

EVERYTHING YOU NEED TO ORGANIZE AND IMPRESS... BUNDLE

## DON'T HAVE TIME TO MAKE A FLIPBOOK...





https://www.teacherspayteachers.com/Product/Meet-the-Teacher-Open-House-Parent-Classroom-Info-Back-to-School-Bundle-2744930

### CLICK ON THE IMAGE OR LINK TO PURCHASE

Everything your parents need to know on one, double-sided page. Printer Friendly, beautiful infographics, memorable, editable.

## EDITABLE ON POWERPOINT